

### **K>rloskar** Pneumatic

Earnings Call Q1 FY 2022-23 20th July 2022



This presentation has been prepared solely for use at the investor/analyst presentation. By attending the meeting where this presentation is made, or by reading the presentation slides, you agree to be bound by the following limitations:

Statements in this presentation, particularly those which relate to management's views and analysis, describing the Company's objectives, projections, estimates and expectations may constitute "forward looking statements" within the meaning of applicable laws and regulations. Actual results may differ materially from those anticipated in the forward-looking statements. The company assumes no obligation to update forward-looking statements to reflect actual results, changed assumptions or other factors.



## AGENDA

- Kirloskar- Limitless
- Business Highlights
- Financial Highlights

#### Kirloskar - {imitless



- Refreshed Brand Kirloskar with new logo and new business vision: limitless;
- What stays at the core of the group, for last 130 years, is to work towards progress of the society
- At Kirloskar we are engineered to always think about our customer, about society and what's next
- When you think about what's next, you inevitably unleash innate potential

### It is this potential that makes opportunities {imitless





## AGENDA

- Kirloskar- Limitless
- Business Highlights
- Financial Highlights



## BUSINESS HIGHLIGHTS

- Major Export order executed to mark entry in Overseas Oil & Gas Sector
- CNG business continues to be encouraging.
- Over Rs. 1,200 Cr orders in hand.
- 60% + Y-O-Y Growth in Revenue Q 1
- 121% Y-O-Y Growth in PBT

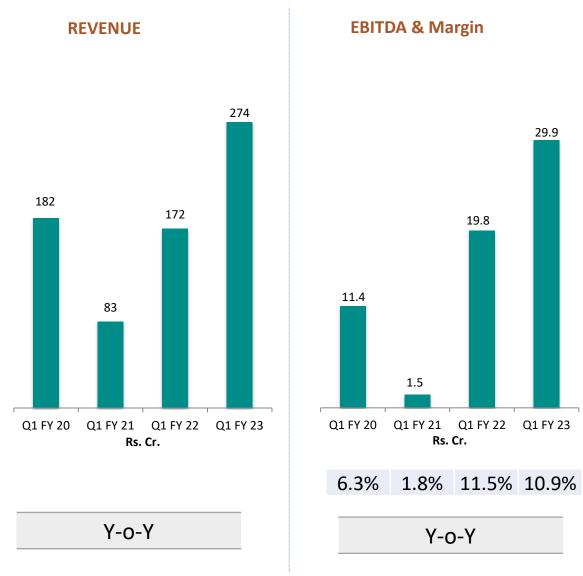


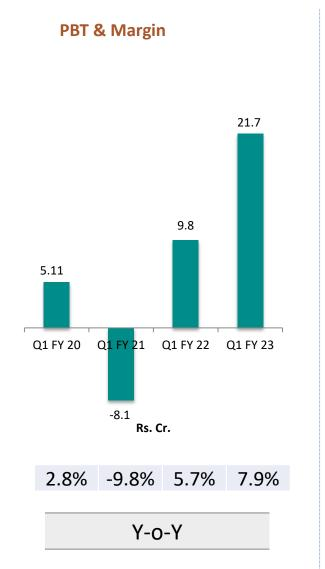
## AGENDA

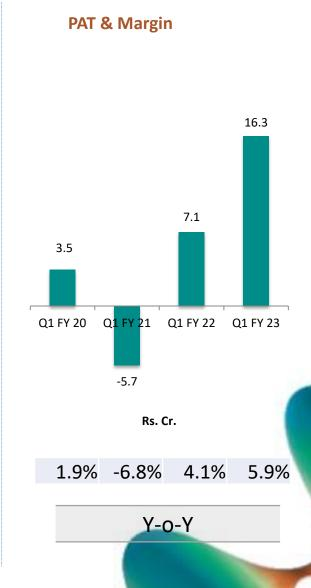
- Kirloskar- Limitless
- Business Highlights
- Financial Highlights

# P&L Highlights

K\*rloskar Pneumatic





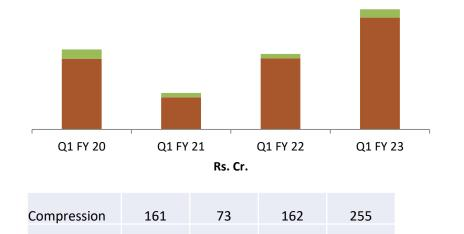


### SEGMENT PERFORMANCE



#### **SEGMENT REVENUE**

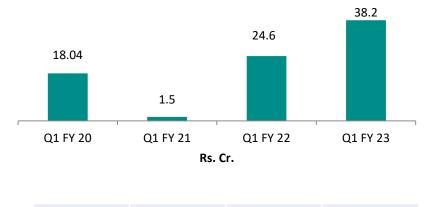
Other



10

21

#### **COMPRESSION SEGMENT PBIT & %**



|--|

#### **Key Comments**

10

- 95% of the Total Revenue continues to come from Compression Segment
- Predominantly serves Petrochemical, Oil & Gas Sector
- Major player in CNG market

19



#### STATEMENT OF UNAUDITED FINANCIAL RESULTS FOR THE QUARTER ENDED JUNE 30, 2022

₹	in	La	kh	S

Sr. No.	Dentieview	Quarter ended on			Year ended on	
	Particulars	June 30	Mar 31	June 30	March 31,	
		2022	2022	2021	2022	
		Reviewed	Audited	Audited	Audited	
 	Revenue from operations Other Income	27,228 183	39,840 370	16,891 308	102,118 1,232	
		105	570	300	1,232	
III	Total income(I + II)	27,411	40,210	17,199	103,350	
IV	EXPENSES					
	Cost of material consumed	12,447	24,919	8,607	59,162	
	Changes in inventories of finished goods,stock in trade & work in progress	3,519	(2,622)	175	(3,130)	
	Employee benefit expense	3,718	3,348	3,214	12,948	
	Finance Cost	0	1	69	211	
	Depreciation and amortisation expense	817	816	929	3,522	
	Other Expenses	4,739	6,428	3,223	19,225	
	Total expenses (IV)	25,239	32,890	16,217	91,938	
V	Profit/(Loss) before tax(III - IV)	2,171	7,320	982	11,412	



#### STATEMENT OF UNAUDITED FINANCIAL RESULTS FOR THE QUARTER ENDED JUNE 30, 2022

Sr. No.	Particulars	Quarter ended on			Year ended on	
		June 30	Mar 31	June 30	March 31,	
		2022	2022	2021	2022	
	-	Reviewed	Audited	Audited	Audited	
VIII	Tax expenses					
	Current Tax ( net of write back of previous year )	550	1,910	282	2,899	
	Deferred Tax	(5)	(30)	(7)	21	
IX	Profit/ (Loss) for the period ( VII - VIII )	1,626	5,440	707	8,492	
Х	Other Comprehensive Income					
	i) Items that will not be reclassified to profit or loss	(509)	470	2,354	1,581	
	ii) Income tax relating to items that will not be reclassified to profit or loss	91	(112)	(214)	(163)	
	Total Comprehensive Income for the period ( IX + X )					
X	(Comprising Profit / (Loss) and Other Comprehensive					
	Income for the period)	1,208	5,798	2,847	9,910	
XII	Paid up Equity Share Capital	1,290	1,289	1,287	1,289	
	(Face Value of Rs. 2/- each)					
XIII	Other Equity				64,557	
XIV	Earning per equity share basic (Rs.)	2.52	8.45	1.10	13.19	
7 U V	Earning per equity share diluted (Rs.)	2.51	8.40	1.09	13.12	
	(Not Annualised)					

# **THANK YOU**

For further Information Please Contact:

Kirloskar Pneumatic Co. Ltd.

Group Investor Relations

Ms. Mayura Bhusari

Suhas S. Kolhatkar Vice President & CFO

Ph : +91 98220 00003 Email : suhas.kolhatkar@kirloskar.com Tel : (020) 2970 4348 Email : mayura.bhusari@kirloskar.com **k**iloskar Pneumatic